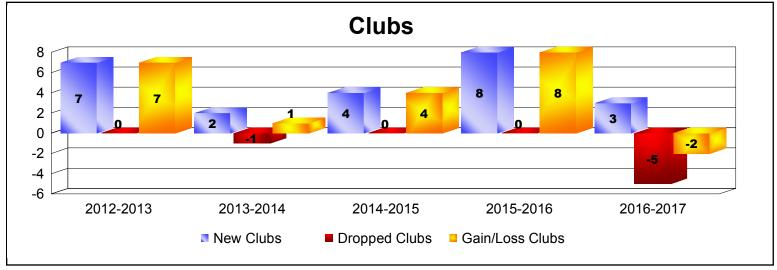
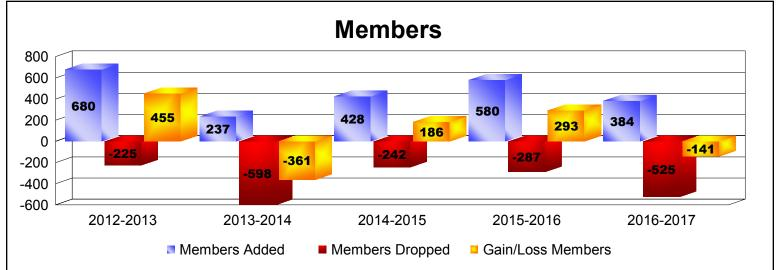
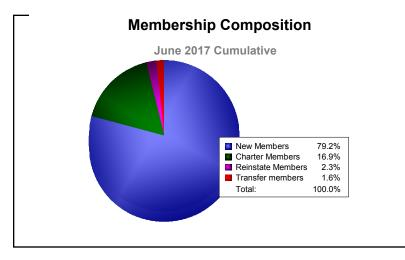
District 317 C

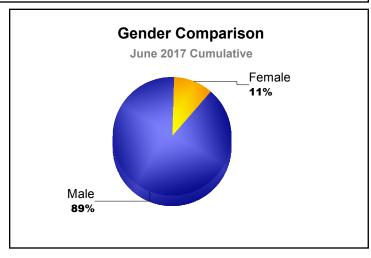
As of June 2017 Cumulative

Year	New Clubs	Dropped Clubs	Gain/ Loss Clubs	New Members	Charter Members	Reinstate Members	Transfer Members	Total Member Added	Total Members Dropped	Gain/ Loss Members
2012-2013	7	0	7	477	191	11	1	680	-225	455
2013-2014	2	-1	1	184	50	2	1	237	-598	-361
2014-2015	4	0	4	265	146	14	3	428	-242	186
2015-2016	8	0	8	298	271	10	1	580	-287	293
2016-2017	3	-5	-2	304	65	9	6	384	-525	-141
Average	5	-1	4	306	145	9	2	462	-375	86









MBR0065 Page 1 of 1 7/21/2017 12:51:25PM